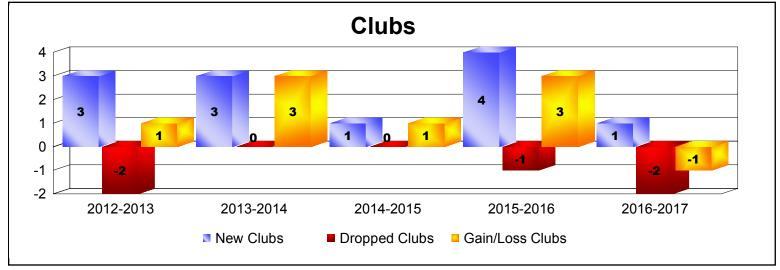
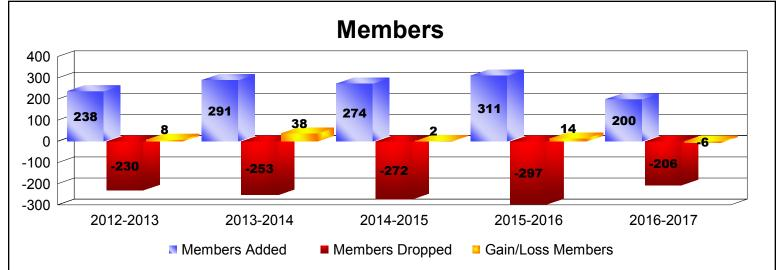
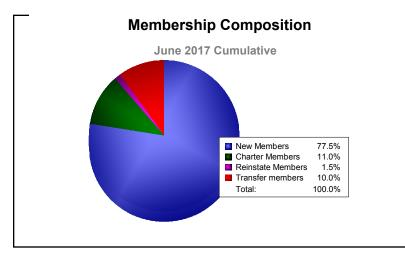
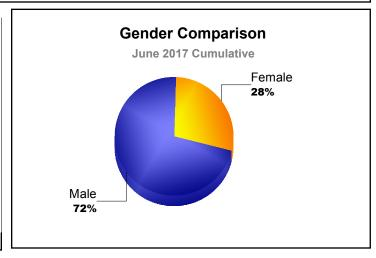
District 103SW As of June 2017 Cumulative

Year	New Clubs	Dropped Clubs	Gain/ Loss Clubs	New Members	Charter Members	Reinstate Members	Transfer Members	Total Member Added	Total Members Dropped	Gain/ Loss Members
2012-2013	3	-2	1	121	69	14	34	238	-230	8
2013-2014	3	0	3	183	62	12	34	291	-253	38
2014-2015	1	0	1	204	22	9	39	274	-272	2
2015-2016	4	-1	3	166	92	10	43	311	-297	14
2016-2017	1	-2	-1	155	22	3	20	200	-206	-6
Average	2	-1	1	166	53	10	34	263	-252	11









MBR0065 Page 1 of 1 7/21/2017 12:49:21PM